

# English

Learning English together is fun!

### Brendan Dunne

B. Mus. University of Wales PGCE, Roehampton Institute M.A. in Teaching English to Young Learners, University of York

### **Robin Newton**

B. Sc. in Social Policy, University of Bristol PGCE, Roehampton InstituteM.A. in Teaching English to Young Learners, University of York

Familia tipográfica: Helvetica Neue LT / Playtime WHT / Print

grade

English 5<sup>th</sup> grade has been adapted from the course Beep by Richmond under the direction of

### **RODOLFO HIDALGO CAPRILE**

#### **Editorial team:**

Deputy director: Cristian Gúmera Valenzuela Senior editor: Marcelo Cárdenas Sepúlveda Editor: Manoli Camacho Ángeles Editorial assistants: María Constanza Casacuberta Authors: Brendan Dunne B. Mus. University of Wales PGCE. Roehampton Institute M.A. in Teaching English to Young Learners, University of York **Robin Newton** B. Sc. in Social Policy, University of Bristol PGCE, Roehampton Institute M.A. in Teaching English to Young Learners, University of York Collaborators: Mariana Muñoz Zolotoochin Javiera Palma Dabed Sebastián Olivares Lizana

Head of design department: Verónica Román Soto Design and layout: Claudio Silva Castro Production: Rosana Padilla Cencever Documentation: Cristian Bustos Chavarría Music and recordings: Riera Sound, Suena Estudio Song lyrics: Brendan Dunne and Robin Newton Illustrators: Alins Illustration: Sonia Alins; Gloria Celma, Marina Gómez Mut, Juan Diego Molina Jiménez

Beehive illustration: Moreno Chiacchiera, Jim Peacock

Photos: © Manufacturas Artesanía Española S. L., Shutterstock, Getty Images

Quedan rigurosamente prohibidas, sin la autorización escrita de los titulares del derecho de autor, bajo las sanciones establecidas en las leyes, la reproducción total o parcial de esta obra por cualquier medio o procedimiento, comprendidos la reprografía y el tratamiento informático, y la distribución en ejemplares de ella mediante alquiler o préstamo público.

La editorial ha hecho todo lo posible por conseguir los permisos correspondientes para las obras con derecho de autor que aparecen en el presente texto. Cualquier error u omisión será rectificado en futuras impresiones a medida que la información esté disponible.

> © 2019, by Santillana del Pacífico S. A. de Ediciones. Avda. Andrés Bello 2299, piso 10, Providencia, Santiago (Chile). PRINTED IN CHILE. Impreso en Chile por RR Donnelley Chile. ISBN: 978-956-15-3477-3 – Inscripción nº 310.676 Se terminó de imprimir esta 1ª edición de 221.983 ejemplares, en el mes de diciembre del año 2019. www.santillana.cl infochile@santillana.com

Santillana® es una marca registrada de Grupo Santillana de Ediciones, S. L. Todos los derechos reservados.

## Presentation

Welcome to fifth grade! The aim of this book is to help you in your process of learning English.


We hope you are happy to learn. We'll have tons of fun together!





### **Student's materials**

Your Student's book contains all the core work for the year divided into 8 units.




Knowing your book

The titles will help you follow and enjoy your book.

### Hello!

These pages will introduce the characters of the book. They will be the guides in your book.



& Richme


Use the Activity book

to practise and reinforce

what you learned in the

You will have three unit reviews that will help you evaluate what you have learned!





### Icons



This icon shows that you need to do the activity in your personal notebook.



This icon shows that you need to do the activity with your classmates.



This icon shows that you will have fun and role-play some activities.



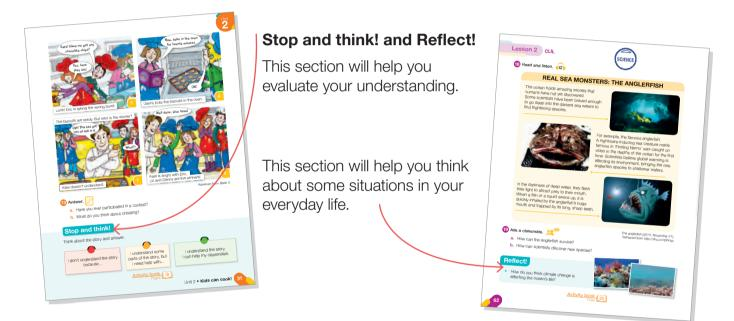
This icon shows that you will listen to an audio to complete an activity, or sing and chant!



You will find extra practise in the Activity book.


IMPORTANT: Do not write in this book. Do the activities in your personal notebook.





### Think back! and Review

At the end of each unit you will play a game with your classmates that will help you assess what you've learned.



| Re  | view   |                                   | Student's book<br>Page 22              |
|-----|--|-----------------------------------|--|
| 0   | Complete your card and play                                |                                   | -                                      |
|     | Ha<br>I usually  | ome Time Bingo                    | L never                                |
|     |  |                                   |  |
|     | I get up at  | I get to school at                | I go to bed at                         |
|     |  |                                   |  |
|     | I  | I                                 | I                                      |
|     | tidy my room / do<br>the dishes                            | see my friends /<br>walk the dog. | do my homework /<br>practise a musical |
|     |  |                                   | instrument.                            |
|     | Complete your unit journal.  1. Before this unit, I could: |                                   |  |
|     | 2. Words that I learned durin                              | ig the unit:                      |  |
|     | 3. One thing that I want to u                              | nderstand more is:                |  |
| === | 4. Now I can:  |                                   |  |
|     |  |                                   |  |
|     |  |                                   | Unit 1 • Home time (                   |



1) Read, listen, and say the name. 🧃 2 🍃



Name: Anita Family: a brother Eyes: brown Birthday: March Pets: no pets Favourite subject: Science



Name: **Kim** Family: **only child** Eyes: **brown** Birthday: **October** Pets: **a dog** Favourite subject: **Art** 



Name: Ben Family: two sisters Eyes: blue Birthday: June Pets: a cat Favourite subject: IT



Name: Mark Family: a sister Eyes: brown Birthday: December Pets: a hamster Favourite subject: PE





### Listen and sing.



My name's Mark! How are you? These are the things I like to do. I like swimming in the sea and watching cartoons on TV.



My name's Kim! How are you? These are the things I like to do. I like going to the zoo taking photos and painting too.



My name's Anita! How are you? These are the things I like to do. playing basketball at the gym and singing songs with my friend Kim.

### 5 Read and write about you.



### Hi!

My name's Ellen. I'm ten years old. I like going to the cinema and playing basketball with my friends. At home, I like playing computer games and gardening. I don't like drawing or painting. My favourite activity is reading!







My name's Ben! How are you? These are the things I like to do. Rollerblading in the park and playing games with my friend Mark.



### Hello!

My name's Declan. I'm ten years old. I like going to the swimming pool and playing cards with my friends. At home, I like playing computer games and making models. I don't like playing basketball or painting. My favourite activity is singing!

9

### What do I know?



1 Look and say the time.









AUTUMN

In autumn I play with leaves.

It's cold and windy.





### Stop and think!

Think about the activities and answer.






### Presentation

- 1. Look and answer.
  - a. Where are they?
  - b. At what time of the day do you do these activities?
- 2. Listen and sing. (4)
- 3. Listen and say the picture.







### see my friends

### have dinner

### do my homework

do the dishes

go to bed

### Unit goals

- Listen and read dialogues about routine activities.
- Read and write about a typical evening.
- Enjoy a story.
- Tell the time.

Activity book

Unit 1 • Home time

13

### Practice



Lesson 1

### Listen, read, and role-play. $\langle$ 6



Ben and Anita are walking home from school.



Hi, Anita! I see you've got a recorder. Do you practise the recorder every day?



### Yes, I usually practise after school in my bedroom.

That's good. I usually play basketball after school.

Do you see your friends too?



Yes, I sometimes see my friends. We play computer games or listen to music.



I always have dinner at half past six.



That's early! And do you go to bed at seven o'clock?





No! I never go to bed at seven o'clock.

I go to bed at half past nine.



Me too! This is my house. Bye, Ben!



See you tomorrow!

### 2 Look and read. Which sentence is in the dialogue?

| I | always    | walk the dog.              |
|---|-----------|----------------------------|
|   | usually   | go to bed at nine o'clock. |
|   | sometimes | see my friends.            |
|   | never     | practise the recorder.     |

**3** Read about Sam. Then write about your evenings.



### In the evening

I usually do my homework at six o'clock and I always have dinner at seven o'clock with my family. After dinner, I sometimes do the dishes. Then, I usually play computer games in my room. I sometimes watch TV at nine o'clock and I sometimes read comics with my sister. I usually go to bed at ten o'clock.





Activity book

10

#### Lesson 1 Production



I usually get up at quarter to eight, I'm never late for school. I sometimes have Science at guarter past ten, Science is really cool!

I have my lunch at one o'clock, and then I play with my friends. I finish school at quarter to five, and then I go home again!

### 7 Look and say the times in pairs. 🙎





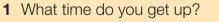






8 Ask a classmate and write the answer.





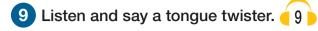
- 2 What time do you have Science?
- 3 What time do you have lunch?
- 4 What time do you do your homework?
- 5 What time do you have dinner?
- 6 What time do you go to bed?

Activity book

get up?

I usually get up at quarter past seven.

### **Phonics**





Dom and Tom have dinner together, then Dom does the dishes, and Tom tidies the toys!







Unit



Buster can smell something.



13 Why are fossils important? What can fossils teach us?  $\stackrel{13}{\searrow}$ 

### Stop and think!

Think about the story and answer.



### Lesson 2 The adventures of Beep

**14** Look at the pictures and say the characters.

**15** Read and answer.

How can Beep help at home?

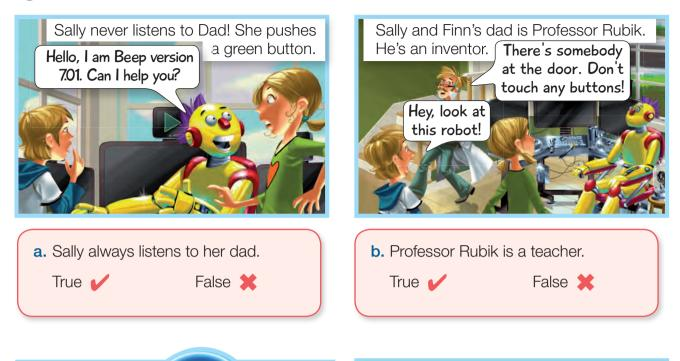














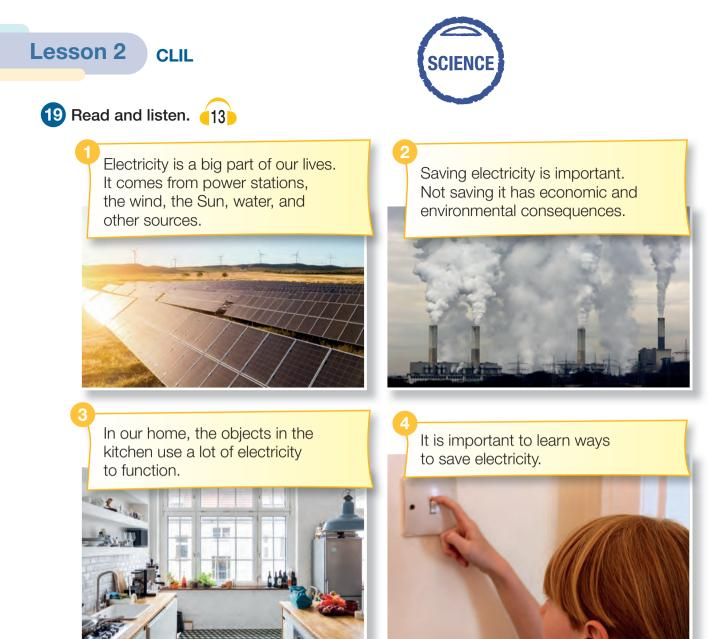
18 What happens next? Write your ideas.

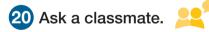
### **Reflect!**

• Why is it important to help at home? How do you help?









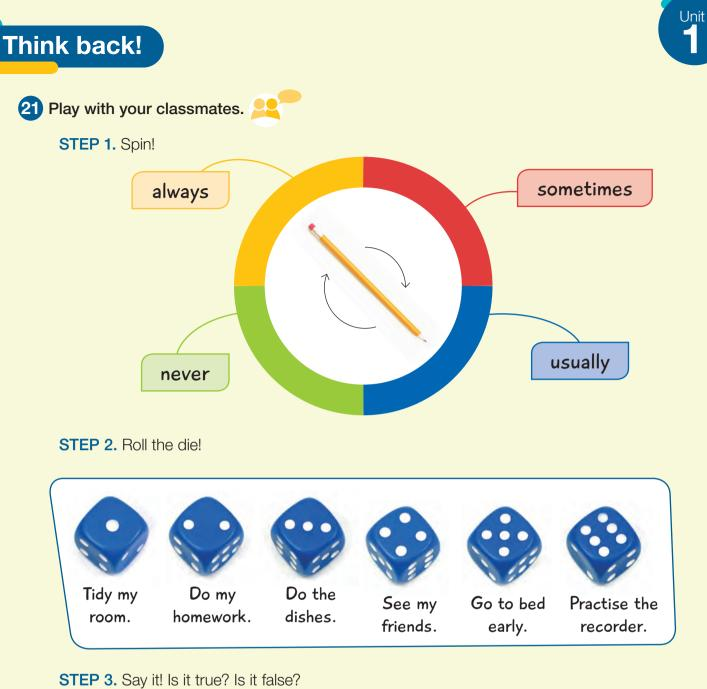
### **Reflect!**

- How do you save electricity at home?
- What are the possible consequences of not saving energy in our lives?

How to save electricity at home

- 1. Use the Sun to dry clothes.
- 2. Spend less time in the shower.
- 3. Buy objects that use less electricity.









### Presentation

- 1. Look and answer.
  - a. Mention the items in the pictures.
  - b. Do you have these ingredients at home?
  - c. What can you cook with these items? Mention two types of food.
- 2. Listen and sing. (15)





### Unit goals

4100

flour

### Activity book



eggs

Unit 2 • Kids can cook! 25

### Lesson 1 Practice

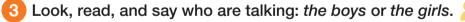
### 🚺 Listen, read, and role-play. 👍 🤫

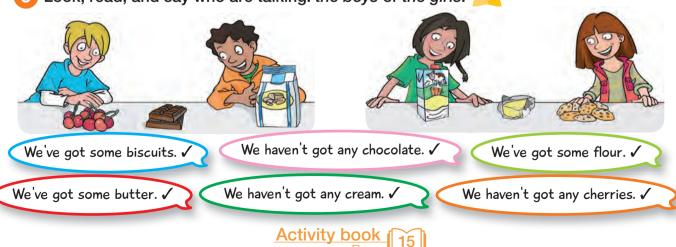
Mark and Kim are writing a shopping list. They want to make chocolate biscuits. 6 N Mark, have we got any flour? Yes, we have. There's a bag of flour in the cupboard. Great! Have we got any butter? No, we haven't, but we've got some eggs. Good! And have we got any sugar? Yes, we've got some sugar. Chocolate biscuits Good! And have we got any chocolate? Flour No, we haven't. We haven't got Sugar Butter Chocolate any butter or chocolate. Eggs Come on! Let's go to the shop!

Good idea!

### Look and read.











5 Copy this bag in your notebook. Imagine you go shopping to cook for the day. What have you got in your bag?

I've got some eggs for breakfast... I've got some chicken for lunch... etc.

### 6 Read and write about yourself.



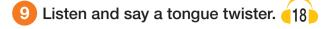
Hello, I'm Kevin. I'm from Russia. I have breakfast with **my brother**. We always have **cereal and orange juice**. I have lunch **with my friends** at school **at a quarter to twelve**. We usually have **chicken**, **pasta**, or **fish**. **Pasta** is my favourite food. I like **pasta with meat or tomato sauce**. I have a snack at **5 o'clock**. I always have **fruit**. I have dinner with **my mum**, **dad**, and **brother**. We usually have **soup**, or **rice** with **vegetables**.







### **Phonics**




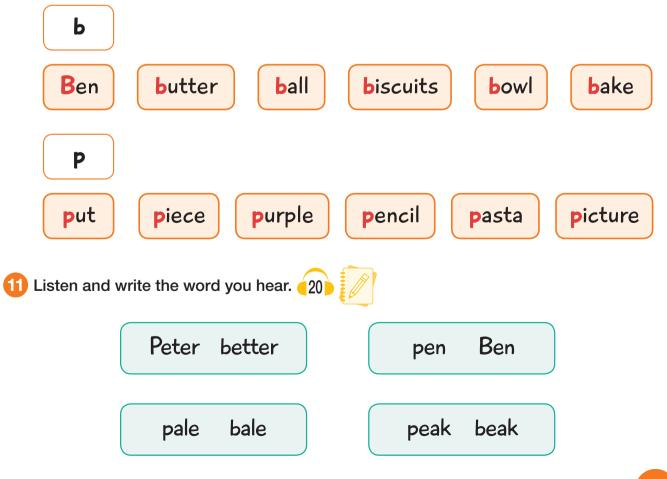




Ben puts a big piece of butter in a purple bowl to bake some biscuits











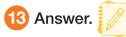
Read and listen to the story. (21)

Who wins the cooking show?





Retrieved from Beep 5.



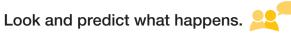
- a. Have you ever participated in a contest?
- b. What do you think about cheating?

### Stop and think!

Think about the story and answer.




### Lesson 2 The adventures of Beep



### 5 Read and answer.

### Where are Beep and the children trapped?





33



b. Beep and the children are standing in . . .

a. Beep and the children are in a ...

c. Beep's buttons are covered . . .



Who can help you in a dangerous situation? •



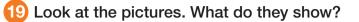








### Lesson 2 CLIL




Read and listen.





The food included in this picture are those with low nutritional value and high content of salt, sugar, and saturated fats. It is recommended to limit the consumption of these types of food or avoid them completely.

Do you keep a healthy diet?



### Research about the black labels present in the packages of food and answer.

- a. What do the labels show?
- b. What labels would you put on each of the food shown in the picture?

### **Reflect!**

Do you think these black labels are useful? Why?







- 1 Eat fruits and vegetables of different colours five times a day.
- 2 Drink between 6 and 8 glasses of water each day.
- 3 Eat legumes at least twice a week.
- 4 Take care of your heart by avoiding fried foods. Prefer eating baked or grilled fish twice a week.
- 5 To keep your bones strong, eat low fat and low sugar dairy at least three times a day.
- 6 Eat food with low levels of salt.
- **7** Try not to eat sugar, sweets, soft drinks, and juice.
- 8 Keep a healthy weight, eat well, and do exercise regularly!

#### Think back!

•

23 Read the recipe and write the list of ingredients.



A pound cake recipeIngreMix butter and sugar.1.Add 3 eggs, one at a time.2.

- Add 2 cups of flour.
- Add 1/2 cup of milk.
- Bake for 40 minutes.

| A pound cake recipe |  |  |
|---------------------|--|--|
| Ingredients:        |  |  |
| 1                   |  |  |
| 2.                  |  |  |
| <br>3.              |  |  |
| 4.                  |  |  |
| 5.                  |  |  |
|                     |  |  |

 ${f 24}$  Say what each family have in their kitchen. Use have got and haven't got. 🚬



Example: The Robins haven't got any sugar. / The Chesters have got some biscuits.

25 Write a list of the things each family can share with one another.



Unit 3 Lefts go shopping

clothes shop

#### Presentation

- 1. Listen and say. 24
- 2. Look and answer:
  - a. Do you have these stores in your city? Where?

baker's

1 th

bookshop

- b. What's your favourite store around your home?
- 3. Listen and sing. 25

#### greengrocer's

derb

#### shoe shop

sports shop

ALM A MIA

-

#### computer shop



#### Unit goals

- Listen and read dialogues about stores and preferences.
- Read and write about likes and dislikes.
- Talk about your likes and dislikes.





37

#### Practice

#### 🚺 Listen, read, and role-play. 🥢



Kim is at a bookshop. She's talking to the shop assistant.



Lesson 1

Hello, can I help you?

Yes, I want to buy a book.

#### Good! Do you like comic books?





Do you like information books, too?



Yes, I like information books about science and dinosaurs.



What about a joke book? We've got lots of joke books.



No, thank you, I hate joke books. I prefer books with stories.

What about a novel? Do you like novels?



Yes, I love novels. Have you got a novel about detectives?





Yes, I have. Look, this is a novel about a girl detective.



Oh, brilliant! Can I have this book, please?





Classmate's

name

Activity book

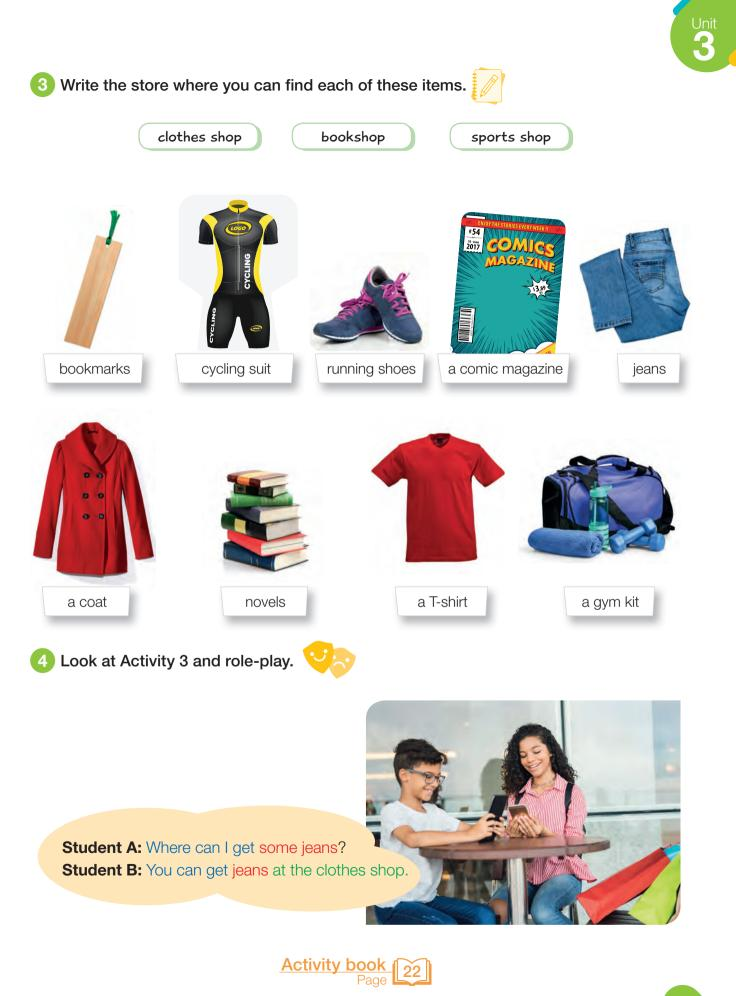
#### Questions

- Do you like reading? How often do you read?
- What are your favourite books?
- Do you read e-books or in paper?
- Is there a bookshop in your town? Where?

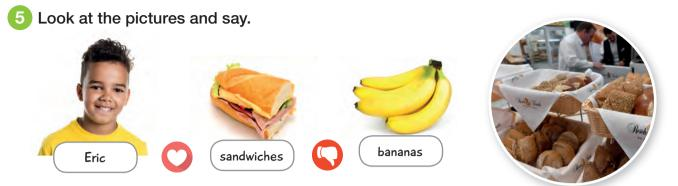
His/Her favourite books are... He/She reads...

> There is/isn't a book shop. (It's at...)

He/She doesn't like reading. He/She never reads.



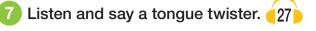
#### Lesson 1 Production



This is Eric. He loves sandwiches, but he dislikes bananas. He buys sandwiches at the baker's.

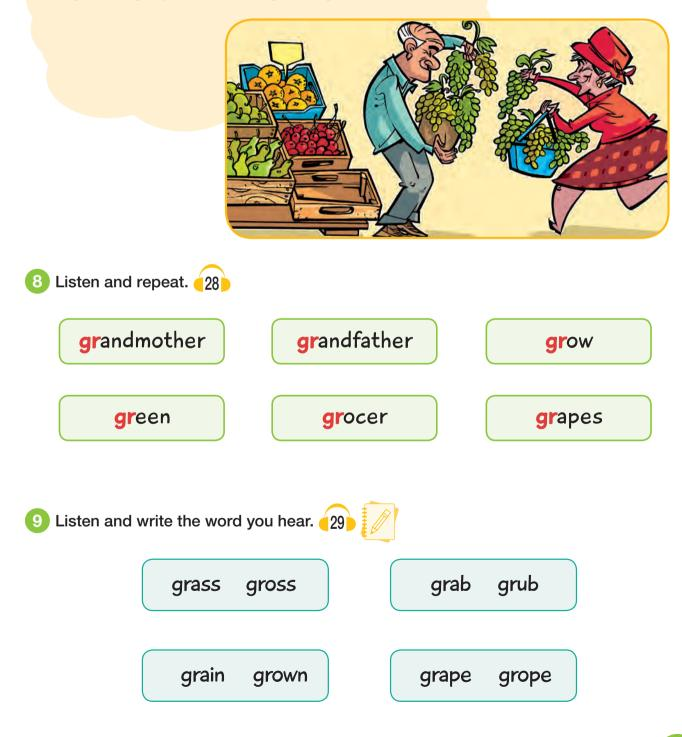






#### Grandma and Grandad grab some

green grapes at the greengrocer's.





#### 10 Read and listen to the story. (30)

Who gives the computer to Danny?

Danny and his mum are on holiday in London. He's buying a present for his friend Eric. Mum is buying postcards.





A strange man runs past and gives Danny a bag.







parts of the story, but

need help with...

Activity book 24

I don't understand the story

because...

I understand the story. I can help my classmates.

#### Lesson 2 The adventures of Beep

12 Look at the pictures and name the shops you see.

#### 13 Read and answer.

#### Why are they looking for a computer shop?





14 Choose a title for the story.

Help me with directions

Saving the day

Adventures at a shopping street



#### Lesson 2 CLIL





Recoletras: the first popular bookshop in Santiago.



For some people, it's very hard to buy books, because they're expensive.



Recoletras sells books much cheaper than regular bookshops. It has over 6,500 titles, with prices 40 to 70% cheaper than famous bookshops.



Recoletras is open to all members of the community in Santiago, Chile. The process is simple: Recoletras selects the most popular books in the country and puts them on its shelves.



Many famous publishing houses and charities are participating, making it easier for every student to have access to textbooks and materials for schools in the area.

> Recoletras (2019, January 28). Retrieved from https://tinyurl.com/sunnzfd

- a. What do you think about Recoletras?
- b. Do you have something similar where you live?

#### **Reflect!**

18 Ask a classmate. 😫

• Why is it important to value the access to books in a community?





#### Think back!

#### Unit 3

#### 19 Play with your classmates.


**STEP 1.** Roll the dice and answer the questions.

STEP 2. Write down your classmates' answers.

| 1<br>What's your<br>favourite store in<br>the city?                          | Name three things you don't like eating.  | 3<br>What stores do you<br>like to visit on<br>weekends?             | Do you have a<br>favourite book? If<br>not, what's your<br>favourite item? |
|--|---|--|--|
| 5<br>What is something<br>you love and<br>something you<br>hate? (use 'but') | 6<br>What three things can<br>you get in a computer<br>shop?  | 7<br>Challenge: Say the<br>grandma and<br>grandad tongue<br>twister. | 8<br>Where can you buy<br>clothes for the PE<br>class?                     |
| 9<br>What two things<br>do you usually get<br>at the baker's?                | Challenge: Spell the<br>name of the shop<br>where you can get fruit<br>and vegetables. It's<br>not the supermarket! | 1)<br>What book does<br>your best friend<br>like?                    | 12<br>What five items can<br>you get in a clothes<br>shop?                 |

**STEP 3.** Share your classmates' answers.

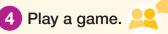




#### 3 Read and say *True* or *False*.

Hi, I'm Scott. On school days, I always get up at quarter past seven. I usually have cereal and orange juice for breakfast. I go to school at half past eight. At school, my favourite subjects are Science and Spanish. I don't like Art. Painting and drawing are difficult for me! I go to football practice twice a week after school. I like doing exercise. It's good for you. I usually have dinner at seven o'clock. I always do the dishes after dinner. Then, I sometimes read books and play computer games with my sister.

- 1. Scott always gets up at seven o'clock.
- He never has cereal for breakfast.
- **3.** His favourite subjects are Maths and PE.
- 4. He doesn't like Art.
- 5. He goes to football practice twice a week.
- 6. He sometimes does the dishes.





Activity book Pages 26-27





# Unit 4 Ocean life

#### Presentation

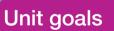
- **1.** Point and say the animal.
- 2. Listen and sing.





shark

1



10

octopus

turtle

- Listen and read dialogues about ocean life.
- Enjoy a story.
- Create a poster with your favourite sea animals.



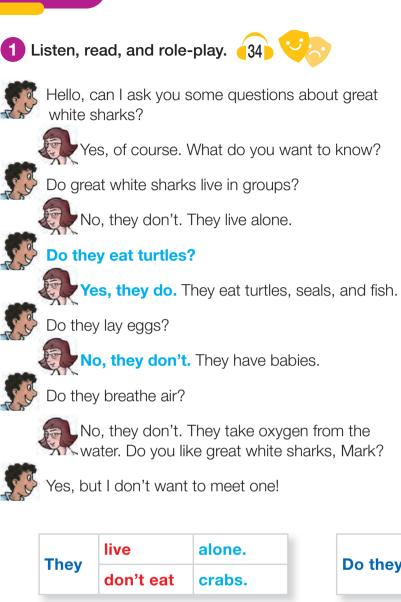
crab

orca

Unit 4 • Ocean life 53

#### Practice

Lesson 1







Me neither, but I think they are amazing animals.



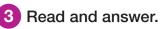
Thanks for talking to me. Now I can write my project.



You're welcome. Bye!









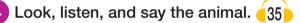


#### Seals


Seals live all over the Earth. You can find them in the Atlantic Ocean and the Pacific Ocean. Seals can spend a lot of time in the sea searching for food. They can hunt fish, octopuses, crabs, and krill, but they can't hunt birds. There are 33 different kinds of seals. The smallest seal is the Galapagos Fur Seal, which weighs only about 63 kilograms. The biggest is the Southern Elephant Seal, which can weigh up to 4,000 kilograms!

Editorial creation.

- a. Where can you find seals?
- b. What can seals eat?
- c. How long can they stay in the sea? What for?
- d. How much can a seal weigh?

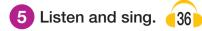


- $\rightarrow$  I can find seals in ?
- → Seals can ?
- $\rightarrow$  They can?
- $\rightarrow$  They can ?



Activity book

#### Lesson 1 Production



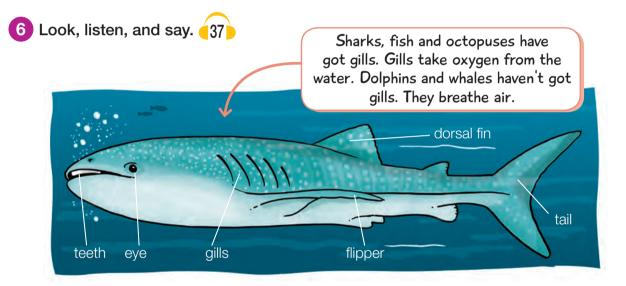


Let's sing the song of the great blue whale. They swim in the ocean and they've got big tails.

They all breathe air. No, they haven't got gills.

They haven't got teeth, but they all eat krill. They're very, very big, 30 metres long. They swim in the ocean and they sing a whale song.

The great blue whale, the great blue whale, Let's sing the song of the great blue whale.



7 Choose a sea animal and create a poster. Follow the example.

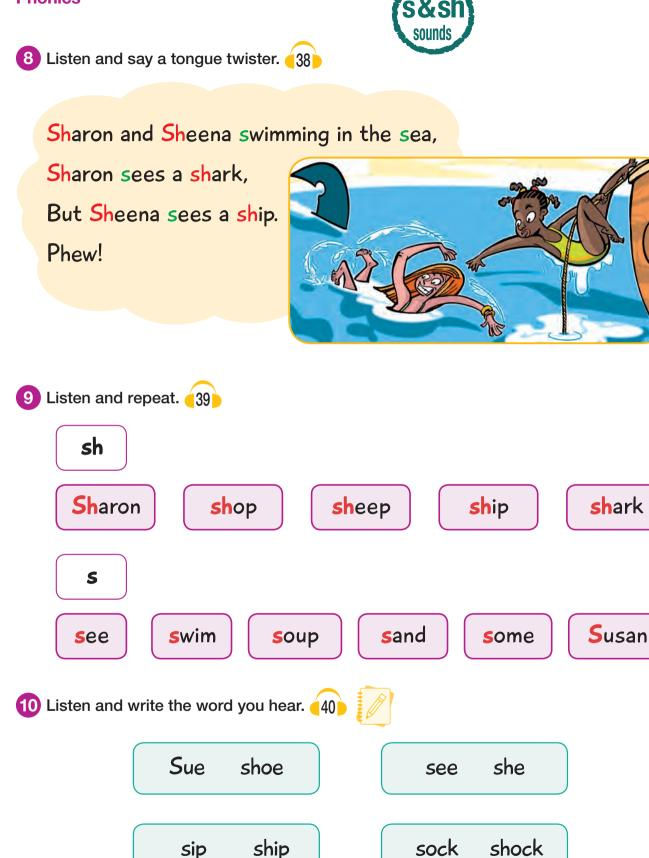


#### Dolphins

- They are medium-size animals.
- They can grow up to 1.5 meters long.
- They can't lay eggs.
- You can find them all over the sea.
- They can communicate with sounds.



#### **Phonics**





#### 11 Read and listen to the story. 41

Which sea animals do they see?

Karen's mum is a marine biologist. She goes diving with Karen. They see lots of amazing sea animals.



 They look at the jellyfish. They've got

 Image: Construction of the provided o

Karen is looking at an octopus. They live on the seabed. They've got gills and they eat crabs.



Karen is frightened. She can see a big shark. They swim fast and they're dangerous.





Karen and her mum hide from the shark. Karen They are inside the ship. It's very dark. Karen finds something interesting. She calls her mum. is looking in a box. There are old coins inside. Mum, look! Treasure! Mum! It's a shipwreck. Can we look inside? The coins are in the museum. Lots of people There are lots of old coins on the ship. They are taking them to a museum. come to see them. Karen and her mum are famous now. 9 The coins are 500 years old. OK, captain! We've got the treasure!

Retrieved from Beep 5.

12 Do you know any famous shipwreck?

#### Stop and think!

Think about the story and answer.



#### Lesson 2 The adventures of Beep

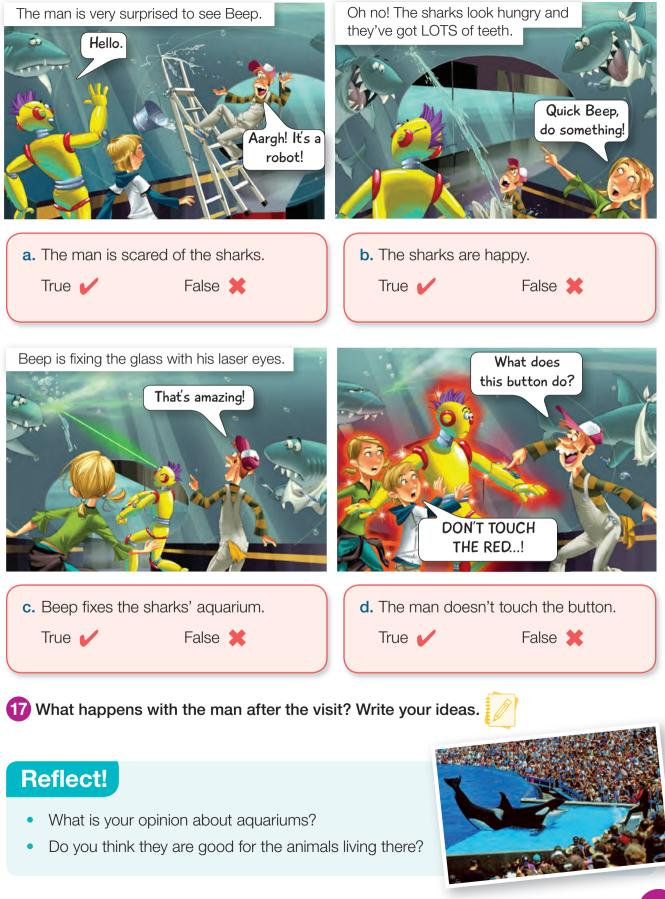


14 Read and answer.

How does the aquarium break?



#### **16** Look and say *True* or *False*.



Unit

#### Lesson 2 CLIL





#### **REAL SEA MONSTERS: THE ANGLERFISH**

The ocean holds amazing secrets that humans have not yet discovered. Some scientists have been braved enough to go deep into the darkest sea waters to find frightening species.





For example, the famous anglerfish. A nightmare-inducing sea creature made famous in 'Finding Nemo' was caught on video in the depths of the ocean for the first time. Scientists believe global warming is affecting its environment, bringing the rare anglerfish species to shallower waters.

In the darkness of deep water, they flash their light to attract prey to their mouth. When a fish or a squid swims up, it is quickly inhaled by the anglerfish's huge mouth and trapped by its long, sharp teeth.



The anglerfish (2014, November 21).

Retrieved from http://tiny.cc/q3hngz

19 Ask a classmate. 🚬



- a. How can the anglerfish survive?
- b. How can scientists discover new species?

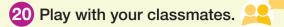
### **Reflect!**

How do you think climate change is affecting the ocean's life?










STEP 1. Draw your favourite sea animal.

**STEP 2.** Ask and answer questions about animals.



STEP 3. Do research and check if your statements are correct or incorrect.

- Octopuses can lay eggs.
- Octopuses can swim to the surface.
- Octopuses can live alone.



## Unit 5 Virtual reality

#### Presentation

- 1. Look and say the words.
- 2. Listen and sing.
- 3. Work with a classmate.

Ask: What's a troll? How do you spell it?









#### book of spells

#### Unit goals

• Learn about virtual games.

 $\wedge$ 

- Write a game description.
- Say "There's a…" "There isn't a"
- Say "She's good at..."



troll

Unit 5 • Virtual reality

65

#### Lesson 1 Practice

#### Listen, read, and role-play. 45



The children go to the Choosing Room. Everyone chooses something for the game.



I'm a witch. Is there a magic wand for me?

Yes, there is. Here you are.

Thanks, and I'm going to take the book of spells too.



Good idea! What about you Mark? What do you want?



I'm an elf. Is there a bow?

Yes, there is. Here you are.

#### Are there any arrows?



Yes, there are. I can see some arrows. What do you want, Ben?

I'm a wizard. There's a broom for me and I like this flute too.



What do you want, Kim?





I want the sword. I'm going to take this shield too.




Brilliant! Are we ready to go into Castle Doom?



Yes, come on! Let's go!

#### 2 Look and read.



Kim, Mark, Ben, and Anita play a virtual game every weekend. It's called Escape from Castle Doom. In this game, they visit a big, scary castle. A horrible troll and some scary goblins live in this castle. The children need to escape.

The children can choose avatars for the game. Kim's avatar is a strong and fast warrior princess. Mark's is an elf. He's good at climbing and archery. Ben is a wizard.

He wears a hat, and a big, black cape. Anita is a witch. She's good at magic and she likes cats.



#### 3 Look at the picture and ask. 🙁

| There's      |       | a<br>an | magic wand.<br>elf. |  |
|--------------|-------|---------|---------------------|--|
| There are    |       | some    | flutes.             |  |
| ls           | there | а       | clock?              |  |
| Are          | there | any     | swords?             |  |
| There isn't  |       | а       | prince.             |  |
| There aren't |       | any     | maps.               |  |
| Yes,         |       | there   | is/are.             |  |
| No,          |       |         | isn't/aren't.       |  |



- 1. Are there any bottles?
- 2. Is there a dog?
- 3. Are there any windows?
- 4. Is there a clock?

- 5. Are there any oranges?
- 6. Is there a bed?
- 7. Are there any books?
- 8. Are there any swords?



#### Lesson 1 Production

#### 5 Answer the questions to create your own virtual reality game.

- a. What's the name of your game?
- b. Are there any castles in it?
- c. Are there any trolls in it? How many?
- d. How many avatars are there?
- e. Are there any trolls in it? How many?
- f. Are there any goblins in it? How many?
- g. Are there any weapons to fight creatures?
- h. Which ones? How many of each?

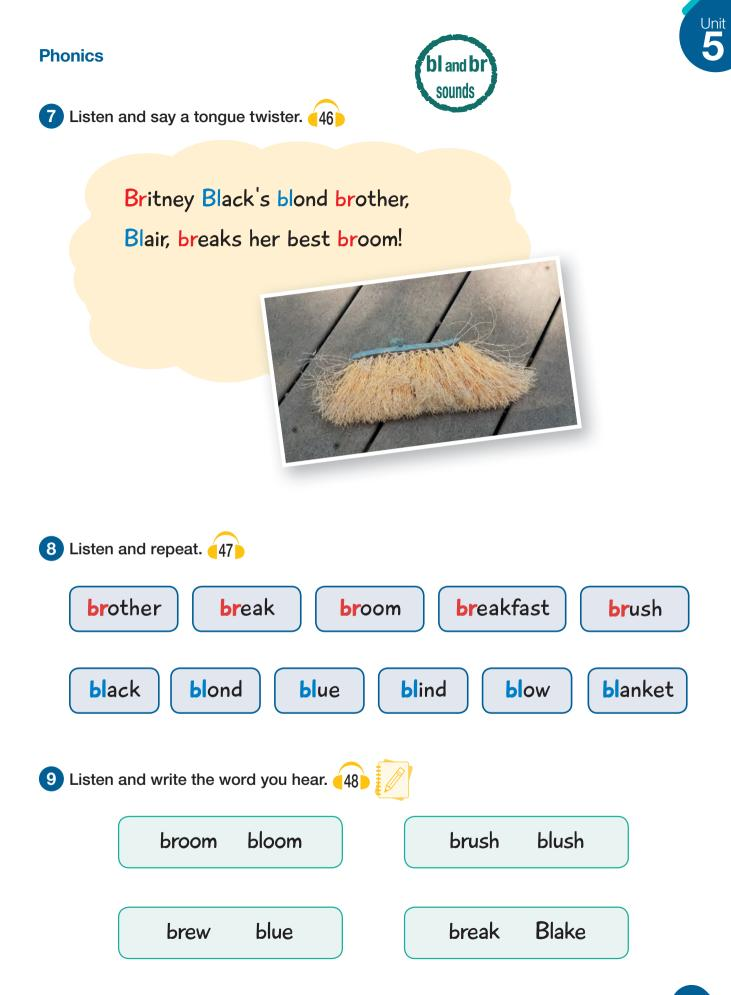


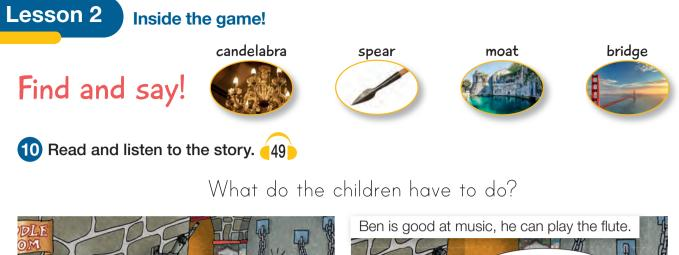
6 Use the answers to write an intro to your game.



The name of the game is **The Enchanted Castle**. A mean witch trapped all the royal family and their people in a parallel reality. There are magic creatures and big scary trolls. There is a magic mirror in each room. The mirrors help you move around the castle. If you defeat all the magic creatures, the castle comes back to normal.










Oh no, there's a troll.



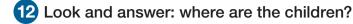
Now, the goblins are trapped in the candelabra and the children can go past.







# Lesson 2 The adventures of Beep



#### 13 Read and answer.

How does Beep help the people at the dentist?











#### 14 Look at the scene and complete the statements.



Beep is making the girl's teeth better.



a. The girl has bad teeth because ...

The girl has bad teeth because she eats lots of sweets.



 Beep and the children can't go home because...



c. Finn's hands are clean...

# **Reflect!**

- How often do you go to to the dentist?
- How can you keep your teeth healthy?



Lesson 2 CLIL

**15** Read the story.



# Game of immortals

#### An epic medieval battle controlled with your smartphone

- What is the Game of Immortals? - Nicolás asked.

- It's super fun! It has something different, which I'm not going to tell you. It's better that you see it for yourself. Come on, download this app.

Felipe showed his phone to his friend and Nicholas downloaded the app.

– Is it this one?

Felipe nodded.

Nicolás read the description: "Legendary battles between knights and wizards who seek the source of immortality: the Holy Grail."

- Then, the objective is to obtain the Grail?

 Exactly –Felipe said– but during the journey you have to defend the town's inhabitants from the attacks of their enemies.

- As in every role-playing game, right?

- Yeah, this is a role-playing game.

Nicolás looked at the possible avatars that he could choose for the adventure. He chose to be a knight and entered the town to begin the demo.

– Go straight through the main street until you reach the lake –Felipe told him.

– Nicolás obeyed. When he reached the lake, Felipe said –Now, look at your reflection in the water. Nicolás saw himself in the reflection. His features, his hair colour, his eyes. The knight was him.

- I don't understand. The avatar has my face?

This is the best characteristic of the game! –
 Felipe said excitingly–. It offers a real experience.
 But a TRUE real experience.

Retrieved from *El Juego de los Inmortales* (adaptation and translation).

# **16** Match the images with a part of the story.





В



С

# **Reflect!**

- What do you think about virtual reality?
- What are the pros and cons of virtual reality?

Activity book





Jni

**STEP 2.** Draw a 5 x 5 grid and locate your groups in random order.

|   | А | В         | В | D          |
|---|---|-----------|---|------------|
| 1 |   | 6 goblins |   |            |
| 2 |   |           |   |            |
| 3 |   |           |   |            |
| 4 |   |           |   | 40 mirrors |

STEP 3. Play with a classmate. Ask each other.



# Unit 6 What do you want to be?

# Presentation

- 1. Look and answer.
  - a. Mention the items in the pictures.
  - b. Do you know someone who has one of these jobs?
- 2. Listen, point, and say.



vet

nurse



5



# Unit goals

- Learn about professions.
- Compare the Present Continuous.
- Talk and write about a





Unit 6 • What do you want to be?

77

#### Lesson 1 Practice

# 1) Listen, read, and role-play. (52)



Anita's talking to her Uncle Tony on the phone. Uncle Tony is a vet.



Uncle Tony, do you like being a vet?

Yes, I do. I love animals and I like helping them.



Where do you work exactly? Do you work on farms?



🕺 No, I work in an animal hospital.



Do you wear a uniform?



No, I don't wear a uniform. I wear a white jacket and special gloves.

Do you work at night?



Yes, **I sometimes work at night** when an animal is having babies or is very sick.





Are you working today?

No, I'm not. **Today, I'm playing the saxophone.** It's my favourite hobby.

#### Look and read. Which sentence is in the dialogue?

Present simplePresent continuousI work<br/>I don't work<br/>He/She works<br/>He/She doesn't workin a restaurant.<br/>in a shop.<br/>in an animal hospital.<br/>in a museum.I'm working<br/>I'm not working<br/>He's/She's working<br/>He/She isn't workingtoday.

Read. Then listen and say the name. (53)

Mick's a weatherman. He works in a TV studio. He uses a computer to study the weather. He sometimes works on Saturday and Sunday. He doesn't wear a uniform. He isn't working today. He's riding his bike in the mountains.

53

Tanya's an astronomer. She works in an observatory. She likes studying the planets. She sleeps in the day and she works at night. She doesn't wear a uniform. She's working today. She's using a big telescope to look at Neptune.

Activity book

#### Listen and sing. (54)

Remember the people everywhere, Who work so hard for you. Give them a smile! Say thank you! For all the things they do.

Say thank you to the postman, Who delivers all your letters, And thank you to the vet, Who helps your pet get better.

Doctors and nurses in hospital, Who make you feel alright, Actors and singers on TV, You see them every night.

Shop assistants and waiters, And taxi drivers too, They work so hard both night and day, For you, and you, and you!

And don't forget your teachers, They help you learn and play. Through all the years you spend in school, They're with you every day.



#### Lesson 1 Production

# 6 Listen and say the job. $\overline{(55)}$



8 Choose a picture and write a description for the situation.

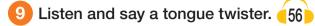
The shop assistant is in the vegetables section. He is happy. He is wearing a uniform...





Activity book Page

#### **Phonics**





Unit





Why did Kristen fall?

This is Maribel Starky. She's 12, but she knows what she wants to be when she leaves school... an actress, just like Kristen Cullen. Maribel hates her name. She wants to be called Bella Star.



Aunty Shona is a doctor. She works at the hospital. Today she is visiting Bella and Dad. Kristen Cullen is coming to town. Bella asks Dad if she can go to see her.



Bella likes Aunty Shona. She doesn't talk to her like she's a child.



Kristen has a nasty fall and hurts her leg.







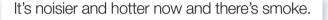
# Lesson 2 The adventures of Beep

**15** Look. Where are Beep and the children?

16 Read and answer.

What animals can you name?





It's the volcano!

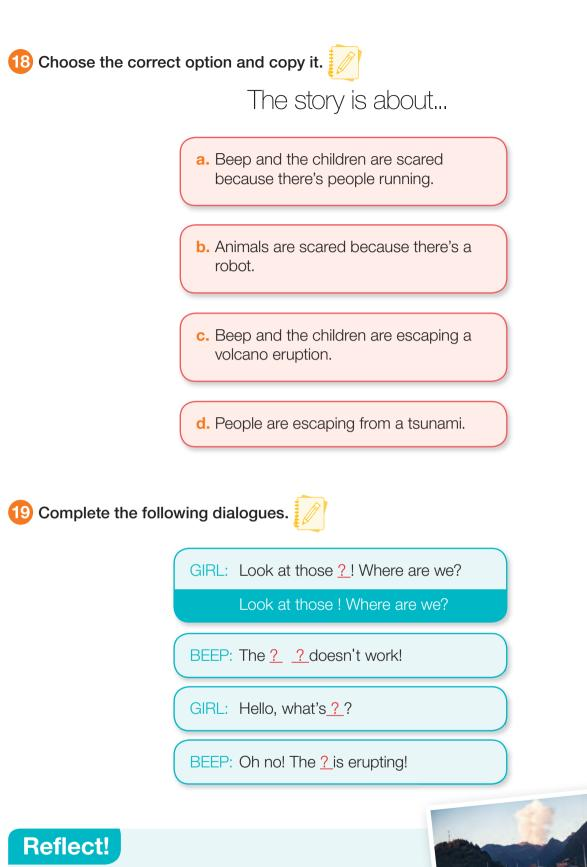
Hello, what's happening?





17 Write a title for the story. 🥖






- Look. Can you think of a similar situation in Chile?
- What natural disasters happen in Chile?



Unit



#### Listen and read. What do you think?

Hello, I'm Tara. I'm a musician from Ireland. In Irish music we play the violin, flute, harp and guitar. Sometimes, people dance to the music too. In Ireland we celebrate Saint Patrick's Day on the 17th of March. There are parades in many Irish cities. People play Irish music in the parade and dance. Listen to some Irish music. What do you think?

Hello, I'm Oscar. I'm a flamenco singer from Spain. In flamenco music, we play the guitar, we clap our hands and we sing. Sometimes the music is fast and happy and sometimes it's sad and slow. Listen to some flamenco music. What do you think?

Hello, I'm Bruna. I'm a musician from Brazil. Samba musicians play drums, trumpets and guitars. We play samba music at Carnival. There are parades on the street. People wear colourful costumes and everybody dances. Listen to some samba music. What do you think?



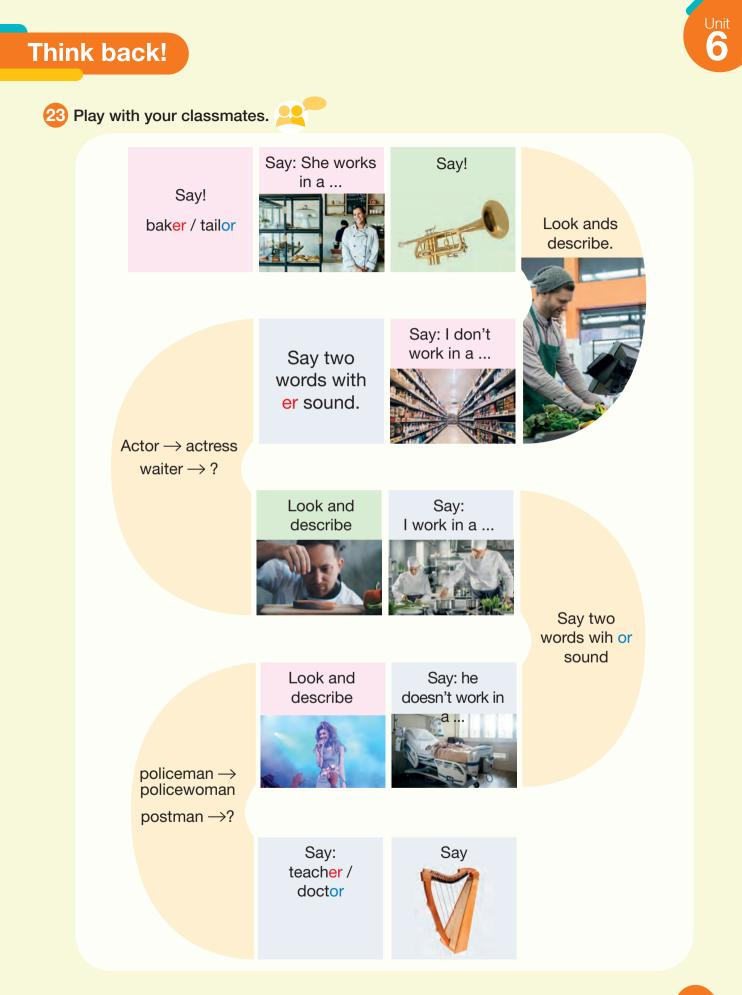
2 Listen and say *True* or *False*. 62

# **Reflect!**

- What type of traditional Chilean music do you know?
- Do you like it?







**Review** Units 4-6

# It's trivia time!

#### Guess with a classmate. What are they?

- 1. They haven't got gills. They breathe air. They're 30 metres long and they eat krill. They can sing!
- 2. They breathe air and can live on the land and in the sea. They eat fish and they live in groups.
- **3.** They live alone on the bottom of the ocean. They eat crabs and small fish. They've got gills and they lay eggs. They have eight arms.













# Unit 7 A great day out

aquarium

skating

rink

theme park

bowling alley

#### Presentation

- 1. Look and answer.
  - a. Do you know these places?
  - b. Can you find these places where you live?
- 2. Listen, point, and say. 64





# planetarium



# Unit goals

- Learn about places in the city.
- Say Where were...? / It's in...
- Say I / He / It was...

#### Activity book Page 48

#### Lesson 1 Practice

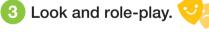



#### 2 Look and read. Which sentence is in the dialogue?

| I.     | was | at a bowling alley | How old were you? |
|--------|-----|--------------------|-------------------|
| He/She | was | eleven             | Where were you?   |
| lt     | was | winter             |                   |

Anita

Activity book





It was summer. I was at the aquarium...



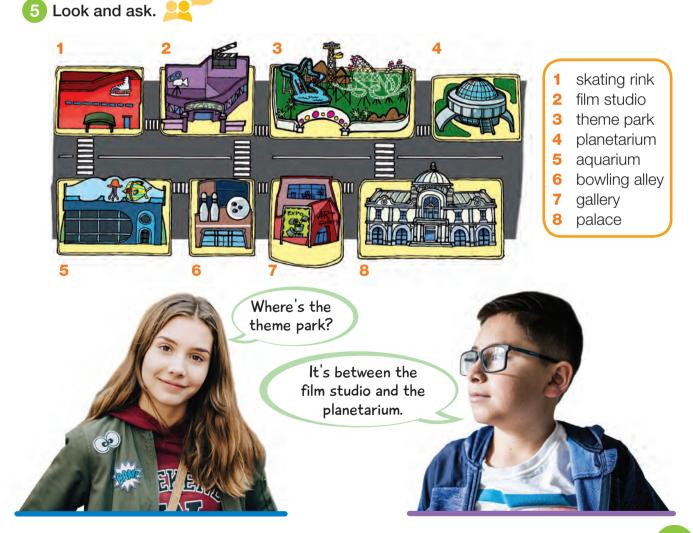
# 4 Listen and sing.

I love going out with my family. We take lots of photos of the things we see. Here's the aquarium and the planetarium. And this is the palace. Look, it's me!

So many places we like to go, A theme park and a film studio. We really like going to a gallery, Look! That's a painting by Dalí!


Here's another photo with my sister May, At the skating rink on Saturday. And here's the bowling alley. Yes, that's me! I love going out with my family.





# Lesson 1 Production

# 6 Listen and say True or False.



#### 7) Ask a classmate. 🚬



- a. What was your favourite toy?
- b. What was your favourite colour?
- c. Who was your first teacher?
- d. What was your favourite food?

Read and write about you.

- e. What was your favourite ice cream flavour?
- f. What was your favourite place?
- g. What was your favourite TV programme?

#### When I was little By Megan

When I was little, my favourite food was spaghetti and my favourite drink was milk. My favourite toy was my bike. It was red and white. My favourite place was the park and my favourite game was hide and seek. At school, my favourite book was a story about elephants. My favourite subject was Art.



#### **Phonics**



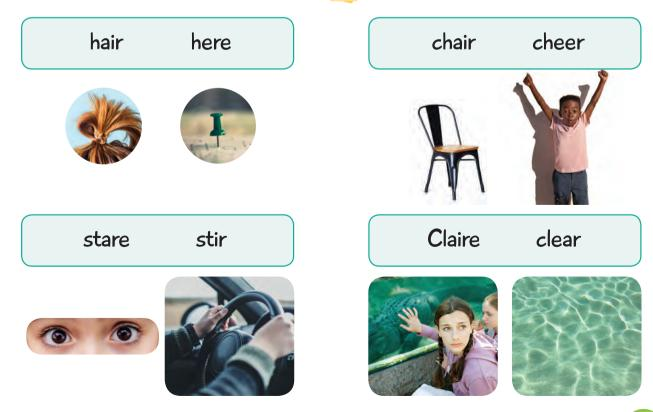
9 Listen and say. 68

Where were Claire and Blair? Were they floating on air? I could see their hair.

Claire and Blair Were at the aquarium Or were they at the planetarium?

Claire went to see the queen at the palace.

10 Listen and write the word you hear.



# Find and say!

Lesson 2



1 Read and listen to the story.

Why are Granny and Tina in the princess' bedroom?











#### Lesson 2 The adventures of Beep

13 Look and predict what happens in the story.

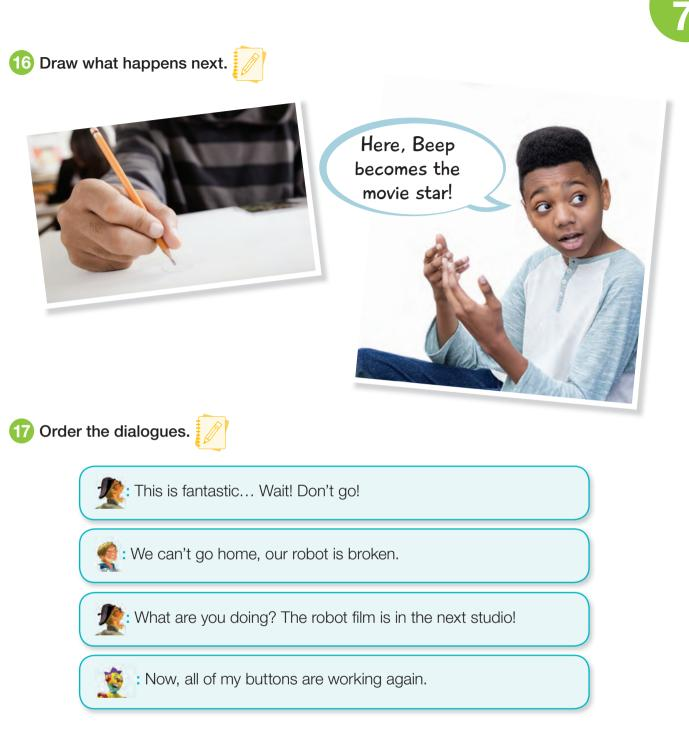
4 Read and answer.

Where are Beep and his friends?





15 Write a title for the story.



# **Reflect!**

- What robot films do you like?
- Why do robots call our attention?



# Lesson 2 CLIL



#### Roberto Matta (1911 – 2002)

Roberto Matta was a Chilean artist. He went to live to Paris and then Spain, where he met artists like Pablo Picasso and Salvador Dalí. He was a surrealist artist.



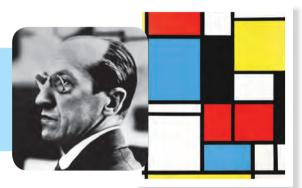


#### Frida Kahlo (1907 - 1954)

Frida Kahlo was from Mexico. She painted almost 200 self-portraits. Her art was inspired by Mexican nature and folklore.

#### Piet Mondrian (1872 - 1944)

Piet Mondrian was from Holland. He was from a family of artists. His paintings only have five colours: black, white, yellow, red and blue.



19 Make a painting inspired on one of these artists' work.





# **Reflect!**

- Do you know the name of more artists?
- Is there a gallery or museum in your town?
- Why is art important?





# Think back!



# Unit 8 A busy weekend!

128 127

106

# Presentation

1. Look and answer.

go/went to a café

- a. What's the past simple of take?
- **b.** Do you practise these activities?
- 2. Listen, point, and say.

see/saw a parrot

UK

132

run/ran in

the park

10

02 1 / 105



write/wrote an email

have/had pizza

take/took

photos

# Unit goals

- Learn about activities.
- Say the past simple of verbs.
- Say Where are the... / They're...
- Read a story.

Activity book 54

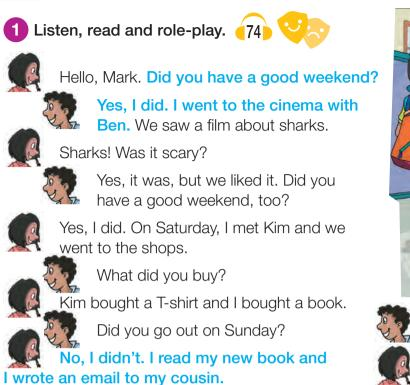
do/did my

homework



#### **Practice**

Lesson 1



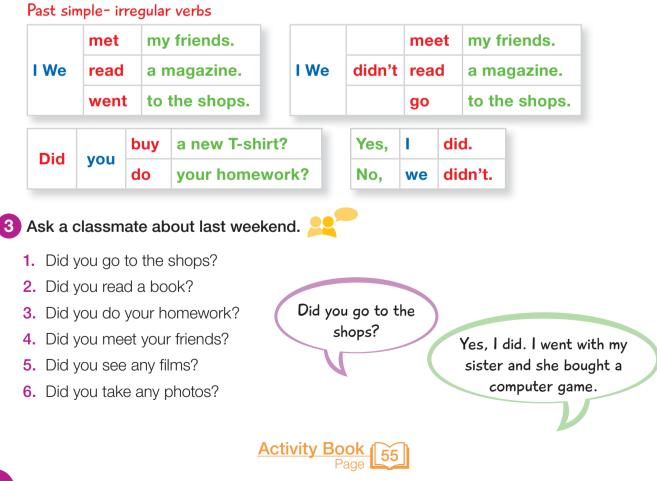




Did you do your Maths homework?

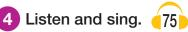
No, I didn't! I'm going to do it now!

#### 2 Look and read. Which sentence is in the dialogue?



106





A busy weekend, a busy weekend, I had a busy weekend with all my friends. A busy weekend, a busy weekend, I had a bus-bus-busy weekend!

I did my homework and I read a book. Then I sent a text message to my friend Anouk. We met at the cinema near our school. We saw a scary movie. It was really cool!

I wrote an email and I went to swim, on Saturday morning with my best friend, Jim. Then we went to a restaurant with Jane and Jake, I had a cheesy pizza and some chocolate cake.

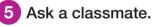
Sunday morning and we went to the zoo. We took lots of photos of the kangaroos. We bought a souvenir and saw the snakes. But we ran past the crocodiles in the lake!



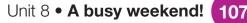




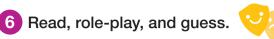




| send/sent a text                            | meet/met a friend             | do/did my homework    |
|---|-------------------------------|-----------------------|
| go/went to a café                           | run/ran in the park           | have/had pizza        |
| write/wrote an e-mail                       | take/took photos              | see/saw a parrot      |
| What's the past simpl<br>of send? Spell it! | e<br>Activity book<br>Page 56 | lt's sent!<br>S–E–N–T |



### Lesson 1 **Production**



### Jackie

On Saturday, I went to an aquarium with my family. We saw some colourful fish. I took photos of the dolphins. On Sunday, I wrote an email to my grandad.

### Rachel

On Saturday, I went to the shops. I bought some new shoes. In the evening, I met my cousins and we went to the cinema. On Sunday, I did my homework and I played cards with my brother.

### George

On Saturday, I did my homework and I listened to music in my room. On Sunday, I met my friends and we played football in the park. I took photos of my friends.

### Charlie

On Saturday, I wrote an email to my friend and I listened to music. On Sunday, I met my granny. We went to a restaurant and we had a big pizza. It was delicious!



### Write about your weekend.

I had a good weekend. On Saturday morning I played computer games. On Sunday I went to a café and ran in the park with my dog.



Activity bool

### **Phonics**

8 Read and say a tongue twister.  $\overline{(76)}$ 

Gerald and Jen met in the village. They saw a jaguar in a cage. Jen took photos while Gerald jumped of rage. Together they freed the jaguar from the cage.

J and G sounds

9 Write j or g.



- a. <u>?</u>ames took <u>?</u>in <u>?</u>er cookies to his grandma.
   James took ginger cookies to his grandma.
- b. <u>?</u>eor <u>?</u>e and <u>?</u>ane wear yellow <u>?</u>umpers.
- c. ? ill sent a ? oke to her friend ? enny.
- d. <u>?</u>asmine saw the film "Aven ? ers" and en ? oyed it.
- e. <u>?</u>erry went to a café to eat <u>?</u>elly and <u>?</u>am.





Jni













Retrieved from Beep 6.

11 Do you know about forest fires in Chile? How can you prevent them?

## Stop and think!

Think about the story and answer.



### Lesson 2 The adventures of Beep



1 Look and describe one scene. 😫



13 Read and answer.

## Who's Doctor Kronik?
















14 Find the wrong word in the sentence and replace it with the correct one.

- a. Doctor Kronik is an expert musician.
   Doctor Kronik is an expert historian.
- b. The nurse can follow Beep and help with computers.
- c. I want to fight Doctor Kronik.
- d. I've got your blue key now. You can't stop me now, Rubik!

| 15 Order the sentences.     |
|-----------------------------|
| This OK! house. our is It's |
| It's OK. This is our house. |
| can I too. travel in time   |
| It's Quick! Dad!            |
| got stop to We've him!      |
| Reflect!                    |

- Do you think Doctor Kronik should be stopped? Why?
- Would you stop someone who acts like this?

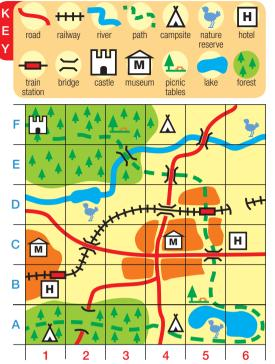


### Lesson 2 CLIL



### **16** Read the information about the map.

- Colours show towns, forests, and water.
   What colour are the towns and forests in this map?
- Lines show roads, rivers, paths, and railways. What colour are the rivers and roads in this map?
- Maps have symbols. What's the symbol for a nature reserve?
- A key explains the colours, lines and symbols in a map. How many elements are there in the key?



17 Look at the map and find the coordinates for the following places.

- a. The campsites. (A1, A4, F4)
- c. The hotels.

e. The museum.

**b.** The castle.


d. The lakes.

f. The forests.

## 18 Look at the map and answer.

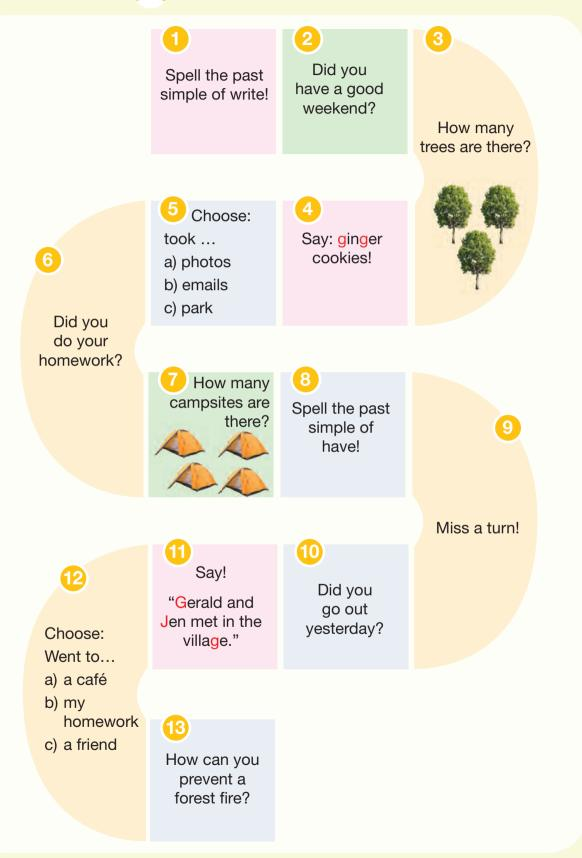


- **1.** How many train stations are there?
- 2. Is there a castle in A1?
- 3. How many campsites are there?
- **1.** Is there a museum in C5?
- 2. Where does a road go through a tunnel?
- 3. Where are the nature reserves?



## Unit 8

19 Play with a classmate. 具



# Review Units 7-8 It's trivia time!

### 📄 Read and answer. 🚬

- 1. It's a very big house. Kings and queens live here.
- 2. You can see paintings and sculptures here.
- 3. There are dolphins, octopuses and jellyfish, but it isn't the ocean.
- 4. It's a good place to learn about the moon, planets and stars.
- 5. There are lots of cameras and lights. Actors work here.
- 6. It's cold and dark. Bats live here.
- 7. There are lots of houses and shops here.

### 2 Look at Kim's schedule. Ask and answer *True* or *False*. 🔒

## Kim's Schedule



Kim took photos on Friday.

False! She took photos on Tuesday.





Activity book Pages 60-61





This is the end of our school year. We'll see each other again next year! Get ready for a new adventure in 6th grade. See you soon!

## References

### Unit 1

pp. 18-19 Dunne, B., & Newton, R. (2012). *Beep 5*. Oxford: Richmond Publishing.

### Unit 2

pp. 30-31 Dunne, B., & Newton, R. (2012). *Beep 5*. Oxford: Richmond Publishing.

### Unit 3

- pp. 42-43 Dunne, B., & Newton, R. (2012). Beep 5. Oxford: Richmond Publishing.
- pp. 46 Contreras, E. (2019, January 28). "Recoletras": estos son los precios y títulos que venderá la primera "librería popular" de Chile. *BioBioChile*, Retrieved from https://www.biobiochile.cl/

### Unit 4

- pp. 58-59 Dunne, B., & Newton, R. (2012). Beep 5. Oxford: Richmond Publishing.
- pp. 62 Monterey Bay Aquarium Research Institute. [MBARI]. (2014, November 21). The anglerfish: *The original approach to deep-sea fishing*. Retrieved from https://www.youtube.com/watch?v=VqPMP9X-89o

### Unit 5

- pp. 70-71 Dunne, B., & Newton, R. (2012). *Beep 6*. Oxford: Richmond Publishing.
- pp. 74 Rodríguez, L. (2017). *El Juego de los Inmortales* (1st ed.). Santiago, CL: Alfaguara Juvenil.

### Unit 6

pp. 82-83 Dunne, B., & Newton, R. (2012). *Beep 6*. Oxford: Richmond Publishing.

### Unit 7

pp. 98-99 Dunne, B., & Newton, R. (2012). *Beep 5*. Oxford: Richmond Publishing.

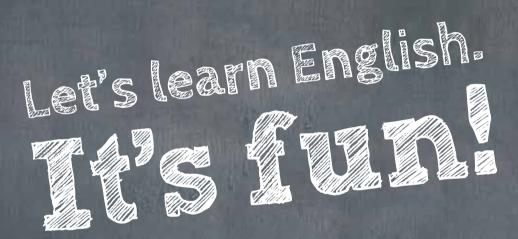
### Unit 8

pp. 110-111 Dunne, B., & Newton, R. (2012). Beep 6. Oxford: Richmond Publishing.









## You can do it.











